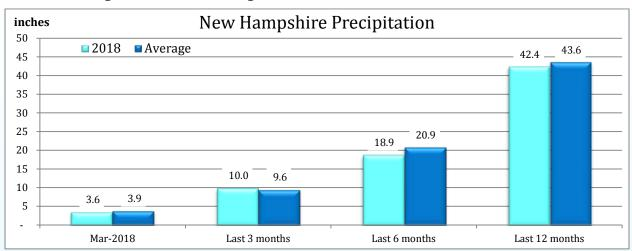
Water Supply Update

Serving the Communities of Hampton, North Hampton, & Rye

Weather Trends/Outlook

Precipitation in March totaled 3.6 inches compared to the long term average of 3.9 inches. Over the past 12 months, total precipitation is 1.2 inches below average. Average monthly temperature was 35°F; matching the historical average.



Current Drought Status		
Intensity		US Drought Monitor
None		New Hampshire
D0 (Abnormally Dry)		{
D1 (Moderate Drought)		
D2 (Severe Drought)		
D3 (Extreme Drought)		for the grade
D4 (Exceptional Drought)		the state of the s

Current Water Use Restrictions

No current drought conditions on the Seacoast. No local water use restrictions.

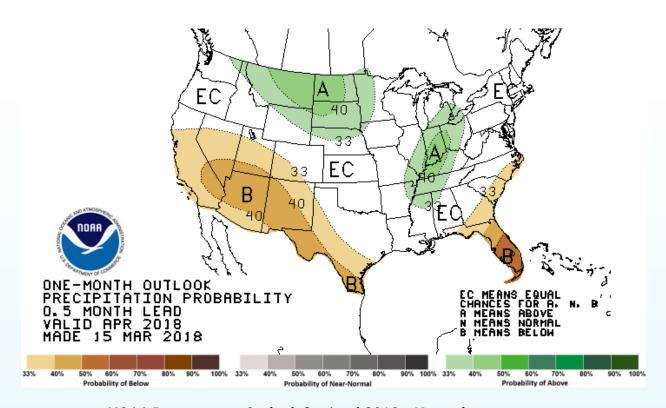
Residents are advised to follow prudent lawn watering practices (watering 0.5 inches twice weekly between the hours of 7 pm and 7 am) in order to minimize the probability of mandatory water use restrictions later this year.

Go to Aquarion's website at for more Lawn & Garden Irrigation
Guidance: http://www.aquarion.com/N
H/lawn-garden-irrigation-tips.

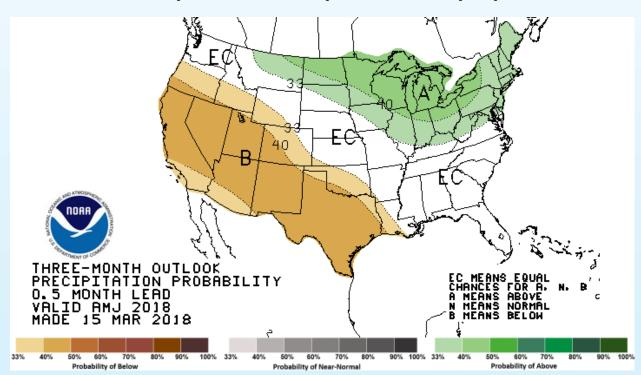
Stewards of the Environment™

National Oceanic and Atmospheric Administration (NOAA) outlooks for precipitation.

Source: http://www.cpc.ncep.noaa.gov/products/predictions/multi season/13 seasonal outlooks/color/churchill.php



NOAA Precipitation Outlook for April 2018 – Normal precipitation





NOAA Precipitation Outlook for April through June 2018 - Wetter Conditions Possible